OTHER OPTIONS

 \square **00**–None Required

☐ **CS**–Coupling Straps

☐ **SP**–Storage Pouch

☐ **CH**–Card Holder

COMBINATIONS

□ **Z1**-CH. SP

☐ **Z6**–CS, SP

□ KT–Keyboard Tray

☐ **SD**-Sliding Drawer

☐ RS-Rack Slides

☐ **SF**-Sliding Shelf



NEW! ZERO'S SCOUT SERIES A LIGHTER 19" RACKMOUNT CASE WITH SHOCK MOUNTS AND DOUBLE ENTRY

BUYERS GUIDE AND PART NUMBER BUILDER

SELECT CASE SIZES AND OPTIONS. CUSTOM PARTS & BUILDS ARE AVAILABLE FOR QUESTIONS, CALL 1.800.959.5050. FOR A QUOTE, CALL, FAX OR EMAIL

CASE NUMBER ZDRS REAR

U SIZE—	BODY⊸
	DEDTH

□ **04**–4U DEPTH □ **05**–5U □ 21"▲ □ **06**–6U □ 24"

□ 27" □ **07**–7U □ 30" □ **08**–8U

RACK DEPTH

□ **18**–18"/457 mm

COVERS (INTERIOR DEPTH)

□ **03**–3"/76 mm

□ **05**–5"/127 mm

THE ZERO SCOUT™ **RACKMOUNT CASE**

is a lighter rotomolded, double entry case designed and engineered to provide complete protection for the most sensitive E.I.A 19" rackmountable equipment and instrumentation.

SCOUT 19" Rackmount cases meet the rigors of virtually all conditions including extreme altitude, rain, sleet, snow, sand, dust and temperatures.

- Strong, yet lighter polyethelyne construction
- Shock-Mounted 19" Rack
- · Flexibility-customize to needs
- · Portable, stackable, versatile
- · Variety of standard and custom finishes and color

- □ **21**-21"/534 mm
- □ **24**–24"/610 mm □ **27**–27"/686 mm □ **30**–30"/762 mm

COLORS-

SHOCK MOUNTS (EQUIPMENT WEIGHT)

- ☐ **BK**-Black 27040 □ **DB**–Dark Blue 25102
- □ **DS**–Desert Sand 33446
- ☐ FG-Forest Green 24052 ☐ **GR**–Gray 26270
- ☐ **MR**–Maroon PMS 202
- □ MB-Medium Blue 25190 ☐ **NA**–Natural
- □ **NG**-NATO Green RAL6014
- □ **OD**–Olive Drab 24097
- ☐ **OR**–Orange 12197
- □ **RD**–Red 21105
- ☐ **WH**–White 27925 ☐ **YW**-Yellow 23785
- FED-STD-595 for reference.

□ **01**–20 to 49 lbs ▲ (9.1 to 22.2 kg)

□ **02**–50 to 80 lbs (22.7 to 36.3 kg)

Call for loads over 80 lbs.

Standard Equipment Load Ranges

SCOUT™ RACKFRAME LOAD RANGES

Shock Mounts Per System	Load Ranges (lbs/kg) For Equipment Installed in Rack				
8 ea	20 to 49 lbs / 9.1 to 22.2 kg				
8 ea	50 to 80 lbs / 22.7 to 36.3 kg				



www.zerocases.com

ENVIRONMENT RACK HOLES

- □ **00**–Standard EIA □ **00**–None Required ☐ **M5**–M5 Metric Tapped ☐ **HI**-Humidity Indicator
- ☐ **PV**–Pressure Valve **COMBINATIONS**
- ☐ **PH**–PV, HI
- □ **WT**–Watertight, PV **①** □ WV-WT, HI, PV ①

HARDWARF.

- □ 00 Standard: Zinc Chromate Handle and Hardware
- LL Zinc Chromate Handle and Hardware, Locking Hasp 1

☐ **M6**–M6 Metric Tapped

SHELVES/DRAWERS-

□ **00**–None Required

☐ FS-Fixed Shelf

☐ **EA**-Equipment Angles

☐ **IR**–Intermediate Rails

□ **SQ**–Square

- ☐ **BH** Black Metal Handle and Hardware
- ☐ BL Black Metal Handle, Hardware, Locking Hasp ①
- □ PO Plastic Black Handle, Zinc Hardware
- □ PB Plastic Black Handle, Black Hardware
- □ PS Plastic Black Handle, Stainless Steel Hardware
- □ P1 Plastic Black Handle, Zinc Hardware, Locking Hasp ①
- □ P2 Plastic Black Handle, Stainless Steel Hardware, Locking Hasp ①
- □ P3 Plastic Black Handle, Black Hardware, Locking Hasp ①
- □ SS Stainless Steel Handle and Hardware
- LS Stainless Steel Handle and Hardware, Locking Hasp 1 Handle material types may not be combined.

Call ZERO's Design and Engineering for custom sizes, colors and specific requirements.

1.800.500.9376

Lifting Rings: Verify the application does not exceed the load carrying capacity of the lifting rings

Stacking: Verify weight and support. Shock Mounts: Equipment loads over 80 lbs (68 kg).

NOTES:

Quick-Ship not available for Scout Rack Mount cases. Watertight Option not available with Locking Hasps.

▲ Select #01 Shock Mounts for 21" Case Body.

HOW TO ORDER CASES

Standard Cases:

1. Go to www.zerocases.com/contactSales.php to find vour local distributor or reseller

2. Call 800-959-5050 or email orders@zerocases.com to place an order directly with ZERO

Customized Cases:

1. Go to www.zerocases.com/contactSales.php to find your local representative and request a quote or email your RFQ to quotes@zerocases.com

TO LEARN MORE ABOUT ZERO'S SCOUT™ RACKMOUNT CASES VISIT WWW.ZEROCASES.COM

NEW! LIGHTER 19" SHOCK-MOUNT RACK

SCOUT™ 4U-6U

TO ORDER RACKMOUNTS, PLEASE USE THE SCOUT PART NUMBER BUILDER, SELECT CASE SIZE AND OPTIONS

CALL 1.800.500.ZERO (9376) FAX 1.801.415.1777 VISIT WWW.ZEROCASES.COM

APPLICATIONS

- Field portable for sensitive electronic instruments
- Military applications, monitoring equipment
- Seismic, pollution control instrumentation
- Test equipment
- Telecommunications test equipment
- · Airport, flight guidance systems
- · Field computer systems
- · Field communications systems





www.zerocases.com

©2011 ZERO MANUFACTURING INC., ALL RIGHTS RESERVED. ZERO reserves the right to modify product specifications, features and information. Technical information is known to be correct at the time of publication.

CREATE YOUR CASE AND CALL ZERO FOR A QUOTE - 1.800.500.ZERO (9376)

EIA UNITS in/mm A	BODY DEPTH in/mm B	RACK DEPTH in/mm C	COVER HEIGHT in/mm D + E	CASE HEIGHT in/mm F	VOLUME cubic ft/m	WEIGHT Ib/kg	SWAY + / -	ZERO Part #
			9/229		7.7/.22	45/22.4		ZDRS042118-0303
		18/457	11/279 13/330		7.9/.22 8.4/.24	46/22.8 48/23.7		ZDRS042118-0305 ZDRS042118-0505
	21/534		9/229	16.00/406	7.7/.22	45/22.4		ZDRS042121-0303
		21/534	11/279	Discontinue	7.9/.22	46/22.8		ZDRS042121-0305
			13/330	Discontinue	0.4/.24	48/23.7		ZDRS042121-0505 ZDRS042421-0303
		21/534	9/229 11/279		8.4/.24 8.7/.25	46/20.9 47/21.3		ZDRS042421-0303 ZDRS042421-0305
	24/610		13/330	16.00/406	9.2/.26	49/22.2		ZDRS042421-0505
	24/010	04/610	9/229		8.4/.24	46/20.9		ZDRS042424-0303
4U		24/610	11/279 13/330		8.7/.25 9.2/.26	47/21.3 49/22.2		ZDRS042424-0305 ZDRS042424-0505
7.12"			9/229		9.1/.26	48/21.8		ZDRS042724-0303
(181 mm)		24/610	11/279		9.5/.27	49/22.2		ZDRS042724-0305
	27/686		13/330 9/229	16.00/406	10.0/.28 9.1/.26	51/23.1 48/21.8		ZDRS042724-0505 ZDRS042727-0303
		27/686	11/279		9.5/.27	49/22.2		ZDRS042727-0305
			13/330		10.0/.28	51/23.1		ZDRS042727-0505
		27/686	9/229		9.8/.28 10.3/.29	51/23.1 52/23.6		ZDRS043027-0303 ZDRS043027-0305
	20 /760	27/000	13/330	16.00.406	10.8/.31	54/24.5		ZDRS043027-0505
	30/762		9/229	16.00/406	9.8/.28	51/23.1		ZDRS043030-0303
		30/762	11/279		10.3/.29	52/23.6		ZDRS043030-0305
			13/330 9/229		10.8/.31 7.7/.22	54/24.5 52/21.7		ZDRS043030-0505 ZDRS052118-0303
		18/457	11/279		9.0/.25	53/22.2		ZDRS052118-0305
	21/534		13/330	17.75/451	9.3/.26	54/23.1		ZDRS052118-0505
	21/534	21/534	9/229 11/279	,	7.7/.22 9.0/.25	54/23.1 55/23.6		ZDRS052121-0303 ZDRS052121-0305
			13/330		9.3/.26	56/24.5		ZDRS052121-0505
			9/229		8.7/.25	56/25.4		ZDRS052421-0303
		21/534	11/279	-	9.8/.28 10.2/.29	57/25.9 58/26.3		ZDRS052421-0305 ZDRS052421-0505
	24/610		9/229	17.75/451	8.7/.25	52/23.6		ZDRS052421-0505 ZDRS052424-0303
5U		24/610	11/279		9.8/.28	53/24.0		ZDRS052424-0305
8.87"			13/330		10.2/.29	54/24.5		ZDRS052424-0505
(225 mm)		24/610	9/229 11/279		9.8/.28 10.6/.30	58/26.3 59/26.8		ZDRS052724-0303 ZDRS052724-0305
	27/686		13/330	17.75/451	11.1/.31	60/27.2		ZDRS052724-0505
	27/000	07/000	9/229	17.73/431	9.8/.28	58/26.3		ZDRS052727-0303
		27/686	11/279 13/330	_	10.6/.30	59/26.8 60/27.2		ZDRS052727-0305 ZDRS052727-0505
			9/229		10.9/.31	60/27.2		ZDRS053027-0303
		27/686	11/279		11.4/.32	61/27.7		ZDRS053027-0305
	30/762		13/330 9/229	17.75/451	12.0/.34 10.9/.31	63/28.6 60/27.2		ZDRS053027-0505 ZDRS053030-0303
		30/762	11/279		11.4/.32	61/27.7		ZDRS053030-0305
			13/330		12.0/.34	63/28.6		ZDRS053030-0505
		21/534	9/229 11/279		9.9/.28 10.3/.29	52/23.6 53/24.0	+/-	ZDRS062421-0303 ZDRS062421-0305
	04/610	21/334	13/330	17.75 (45.1	11.1/.31	54/24.5	+/-	ZDRS062421-0505
	24/610		9/229	17.75/451	9.9/.28	52/23.6	+/-	ZDRS062424-0303
		24/610	11/279		10.3/.29	53/24.0	+/-	ZDRS062424-0305
			13/330 9/229		11.1/.31 10.8/.31	54/24.5 54/24.5	+/-	ZDRS062424-0505 ZDRS062724-0303
6U		24/610	11/279		11.3/.32	55/24.9	+/-	ZDRS062724-0305
10.63"	27/686		13/330	17.75/451	12.0/.34	56/25.4	+/-	ZDRS062724-0505
(270 mm)		27/686	9/229		10.8/.31	54/24.5 55/24.9	+/-	ZDRS062727-0303 ZDRS062727-0305
		13/330 12.0/.34 56/25.4 +/- ZDRS062727-0505						
		07/000	9/229		11.7/.33	56/25.4	+/-	ZDRS063027-0303
		27/686	11/279 13/330	17.75/451	12.3/.35 12.9/.37	57/25.9 59/26.8	+/-	ZDRS063027-0305 ZDRS063027-0505
	30/762		9/229		11.7/.33	56/25.4	+/-	ZDRS063030-0303
		30/762	11/279		12.3/.35	57/25.9	+/-	ZDRS063030-0305
			13/330		12.9/.37	59/26.8	+/-	ZDRS063030-0505
	REQUE	ESTING	G A QU	OTE AN	D/OR P	LACIN	GAN	ORDER?

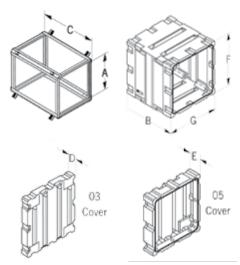
- 1. Go to www.zerocases.com/contactSales.php to find your nearest Sales Representative.
- 2. Call 1-800-959-5050 to speak with our Inside Sales & Quoting Department.
- 3. Email your RFQ to quotes@zerocases.com
- 4. Email your Purchase Order to orders@zerocases.com

NEW! LIGHTER 19" SHOCK-MOUNT RACK

SCOUT™ 7U-8U

TO ORDER RACKMOUNTS, PLEASE USE THE SCOUT PART NUMBER BUILDER, SELECT CASE SIZE AND OPTIONS

CALL 1.800.500.ZERO (9376) FAX 1.801.415.1777 VISIT WWW.ZEROCASES.COM



Drawing Specifications: Case Width G=27.25 in (692 mm) Cover Height (Exterior): 03=4.5 in (114.3 mm), 05=6.5 in (165.1 mm) Cover Depth (Interior): 03=3.0 in (76.2 mm), 05=5.0 in (127 mm)

EIA UNITS in/mm A	BODY DEPTH in/mm B	RACK DEPTH in/mm C	COVER HEIGHT in/mm D + E	CASE HEIGHT in/mm F	VOLUME cubic ft/m	WEIGHT Ib/kg	SWAY + / -	ZERO Part #
			9/229		11.0/.31	52/23.6		ZDRS072421-0303
		21/534	11/279	21.25/540	11.7/.33	53/24.0		ZDRS072421-0305
	24/610		13/330		12.4/.35	55/24.9		ZDRS072421-0505
	24/010	24/610	9/229		11.0/.31	52/23.6		ZDRS072424-0303
			11/279		11.7/.33	53/24.0		ZDRS072424-0305
			13/330		12.4/.35	55/24.9		ZDRS072424-0505
			9/229		12.0/.34	55/24.9		ZDRS072724-0303
711		24/610	11/279	1	12.7/.36	56/25.4		ZDRS072724-0305
7U	27/686		13/330	21.25/540	13.4/.38	58/26.3		ZDRS072724-0505
12.37"	27/000		9/229	21.23/340	12.0/.34	55/24.9		ZDRS072727-0303
(314 mm)		27/686	11/279		12.7/.36	56/25.4		ZDRS072727-0305
			13/330		13.4/.38	58/26.3		ZDRS072727-0505
			9/229		13.0/.37	57/25.9		ZDRS073027-0303
		27/686	11/279		13.7/.39	58/26.3		ZDRS073027-0305
	30/762	-	13/330	21.25/540	14.4/.41	60/27.2		ZDRS073027-0505
	30/762	30/762	9/229		13.0/.37	57/25.9		ZDRS073030-0303
			11/279		13.7/.39	58/26.3		ZDRS073030-0305
			13/330		14.4/.41	60/27.2		ZDRS073030-0505
			9/229		11.9/.34	58/26.3	+/-	ZDRS082421-0303
		21/534	11/279		12.6/.36	59/26.8	+/-	ZDRS082421-0305
	24/610		13/330	21.25/540	13.4/.38	61/27.7	+/-	ZDRS082421-0505
	24/010		9/229	21.23/340	11.9/.34	58/26.3	+/-	ZDRS082424-0303
			11/279		12.6/.36	59/26.8	+/-	ZDRS082424-0305
			13/330		13.4/.38	61/27.7	+/-	ZDRS082424-0505
		24/610	9/229	01.05 /540	13.0/.37	60/27.2	+/-	ZDRS082724-0303
OLI			11/279		13.7/.39	61/27.7	+/-	ZDRS082724-0305
8U	27/686		13/330		14.5/.41	63/28.6	+/-	ZDRS082724-0505
14.12"	27/000	27/686	9/229	21.25/540	13.0/.37	60/27.2	+/-	ZDRS082727-0303
(358 mm)			11/279		13.7/.39	61/27.7	+/-	ZDRS082727-0305
			13/330		14.5/.41	63/28.6	+/-	ZDRS082727-0505
			9/229		14.1/.40	62/28.1	+/-	ZDRS083027-0303
		27/686	11/279	21.25/540	14.8/.42	63/28.6	+/-	ZDRS083027-0305
	30/762		13/330		15.6/.44	65/29.5	+/-	ZDRS083027-0505
	30/702	30/762	9/229	21.25/540	14.1/.40	62/28.1	+/-	ZDRS083030-0303
			11/279		14.8/.42	63/28.6	+/-	ZDRS083030-0305
			13/330		15.6/.44	65/29.5	+/-	ZDRS083030-0505
CCOUT 7DBC			01.0 /	0				t an calcation

SCOUT ZDRS Includes a Shock Mount 19° Rack. +/- = Sway space to be increased or decreased dependent on selection. Standard load range: 20-80 lbs (9.1-36.3 kg). All weights are approximate.

ZERO reserves the right to modify product specifications, features and information. Technical information is known to be correct at the time of publication.

CASE FEATURES

- Rack or Frames provide a precise platform for all 19" rackmountable equipment and systems.
 The unique rack frame is a lightweight, high strength design with proven performance durability. All aluminum cross members are anchored into each corner with high—strength stainless steel hardware. (International hole pattern also available).
- Outer Case Shells are a lighter, rotationally molded virgin polyethylene. The case shells are formulated with high tensile strength to assure the absolute highest degree of protection.

- Exceptionally durable, it is resistant to virtually all industrial chemicals, solvents and acids.
- Ruggedized aluminum vertical stiffeners are anchored to the inner case gussets to offer heavy duty support when cases are in the stacked configuration.
- Vertical mounting rails are formed of high strength steel. #10-32 tapped holes for installations of instruments and accessories.
- Lid Hangers are standard on SCOUT cases and provide a convenient location for lid storage.
- 90 Degree Corner–Locks on all lids provide
 the ultimate standard of security when lids are
 closed and latched. By placing the locks in the
 corners, it offers maximum protection of your
 equipment during rough handling or drops on
 any corner, in any direction.
- Elastomeric Shock Mounts with sufficient sway space provide the ultimate in shock protection.
 Rack cooling and air circulating is facilitated by the overall case and low profile rack design. Shock mounts are selected based on equipment weight.



REQUESTING A QUOTE AND/OR PLACING AN ORDER?

- 1. Go to www.zerocases.com/contactSales.php to find your nearest Sales Representative.
- 2. Call 1-800-959-5050 to speak with our Inside Sales & Quoting Department.
- 3. Email your RFQ to quotes@zerocases.com
- 4. Email your Purchase Order to orders@zerocases.com

Custom sizes and colors available on special order. Call 1.800.959.5050 for more information.



ZERO KNOWS

SCOUT™ SERIES CASES DOUBLE-ENTRY STORAGE SOLUTION

BUYERS GUIDE AND PART NUMBER BUILDER

SELECT CASE SIZES AND OPTIONS. CUSTOM PARTS & BUILDS ARE AVAILABLE FOR QUESTIONS, CALL 1.800.959.5050, FOR A QUOTE CALL, FAX OR EMAIL

CASE NUMBER

SCOUT ZDCS is a lighter

rotomolded, double entry case,

designed and engineered for your

storage needs. The SCOUT Case

meets the rigors of virtually all

altitude, rain, sleet, snow, sand,

• Strong, yet lighter polyethelyne

• Flexibility—customize to needs

Variety of standard and custom

• Portable, stackable, versatile

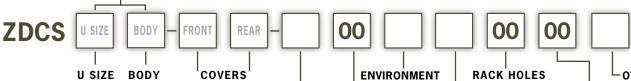
finishes and colors · Stack with all SCOUT cases

conditions including extreme

temperatures, and dust.

KEY FEATURES

construction



U SIZE **BODY** □ **04**–4U **DEPTH**

□ **05**–5U □ 21" **□ 07**–7U □ 24" □ 27"

□ 30"

(INTERIOR DEPTH) □ **03**–3"/76 mm

 \square **05**–5"/127 mm

COLORS

☐ **BK**-Black 27040 □ **DB**-Dark Blue 25102

□ **DS**-Desert Sand 33446 ☐ **FG**–Forest Green 24052

☐ **GR**–Gray 26270

☐ **MB**–Maroon PMS 202 ☐ **MB**-Medium Blue 25190

■ NA–Natural

□ **NG**–NATO Green RAL6014

□ **OD**–Olive Drab 24097

□ **OR**-Orange 12197 □ **RD**–Red 21105

☐ WH-White 27925

☐ **YW**-Yellow 23785

Color numbers to FED-STD-595

ENVIRONMENT

- □ **00**–None Required □ **00**–None Required ☐ **HI**-Humidity Indicator
- \square **PV**–Pressure Valve
- COMBINATIONS
- ☐ PH-PV. HI
- □ WT-Watertight, PV ① □ WV-WT, HI, PV ①

-SHOCK MOUNTS

□ **00**–None Required

OTHER OPTIONS

- □ **00**–None Required
- ☐ **CH**–Card Holder
- ☐ **CS**–Coupling Straps ☐ **SP**–Storage Pouch
- COMBINATIONS
- □ **Z1**-CH, SP

HARDWARE

□ **00**–None Required

SHELVES/DRAWERS

- □ **00** Standard: Zinc Chromate Handle and Hardware
- LL Zinc Chromate Handle and Hardware, Locking Hasp 1
- ☐ **BH** Black Metal Handle and Hardware
- □ BL Black Metal Handle, Hardware, Locking Hasp ① □ PO - Plastic Black Handle, Zinc Hardware
- □ PB Plastic Black Handle, Black Hardware
- □ **PS** Plastic Black Handle. Stainless Steel Hardware
- □ P1 Plastic Black Handle, Zinc Hardware, Locking Hasp ①
- ☐ **P2** Plastic Black Handle, Stainless Steel Hardware, Locking Hasp ①
- □ P3 Plastic Black Handle, Black Hardware, Locking Hasp ①
- □ **SS** Stainless Steel Handle and Hardware
- ☐ **LS** Stainless Steel Handle and Hardware, Locking Hasp ① Handle material types may not be combined.

SCOUT STANDARD FEATURES





90° Corner Locks

Lid Hangers

Call ZERO's Engineering and Design for custom sizes, colors and specific requirements. 1.800.500.9376

QuickShip not available.

- 3 Stacking: Call to verify weight and support.
- Watertight Option not available with Locking Hasps.

HOW TO ORDER CASES

Standard Cases:

- 1. Go to www.zerocases.com/contactSales.php to find vour local distributor or reseller.
- 2. Call 800-959-5050 or email orders@zerocases.com to place an order directly with ZERO.

Customized Cases:

 Go to www.zerocases.com/contactSales.php to find your local representative and request a quote or email your RFO to quotes@zerocases.com





www.zerocases.com

CREATE YOUR CASE AND CALL ZERO FOR A QUOTE - 1.800.500.ZERO (9376)

NEW! LIGHTER STORAGE CASE

SCOUT™ 4U-7U

CONVENIENT STORAGE CASES MATCH THE SCOUT 19" RACKMOUNT CASE SERIES

TO ORDER CASES, PLEASE USE THE SCOUT ZDCS PART NUMBER BUILDER. SELECT CASE SIZE AND OPTIONS

CALL 1.800.500.ZERO (9376) FAX 1.801.415.1777 VISIT WWW.ZEROCASES.COM

STORAGE APPLICATIONS

- Field Portable for Sensitive Electronic Instruments
- Military Applications, Monitoring Equipment
- Seismic, Pollution Control Instrumentation
- Test Equipment
- · Telecommunications Test Equipment
- · Airport, Flight Guidance Systems
- · Field Computer Systems
- · Field Communications Systems

EIA UNITS in/mm A	BODY DEPTH in/mm B	COVER HEIGHT in/mm D + E	CASE HEIGHT in/mm F	VOLUME cubic ft/m	WEIGHT Ib/kg	ZERO Part #
		9/229	16.00/406	7.7	37.0/16.7	ZDCS0421-0303
	21/534	11/279		7.9	38.0/17.2	ZDCS0421-0305
		13/330		8.4	39.0/17.8	ZDCS0421-0505
	24/610	9/229	16.00/406	8.4	40.0/18.1	ZDCS0424-0303
4U		11/279		8.7	41.0/18.6	ZDCS0424-0305
		13/330		9.2	42.0/19.1	ZDCS0424-0505
7.12"		9/229		9.1	43.0/19.5	ZDCS0427-0303
(181 mm)	27/686	11/279	16.00/406	9.5	44.0/20.0	ZDCS0427-0305
		13/330		10.0	45.0/20.4	ZDCS0427-0505
		9/229	16.00/406	9.8	46.0/20.9	ZDCS0430-0303
	30/762	11/279		10.3	47.0/21.3	ZDCS0430-0305
		13/330		10.8	49.0/22.2	ZDCS0430-0505
		9/229		7.6	47.0/21.4	ZDCS0521-0303
	21/534	11/279	17.75/451	9.0	48.0/21.7	ZDCS0521-0305
		13/330		9.3	49.0/22.3	ZDCS0521-0505
	24/610	9/229	17.75/451	8.7	50.0/22.7	ZDCS0524-0303
5U		11/279		9.8	51.0/23.1	ZDCS0524-0305
		13/330		10.2	52.0/23.6	ZDCS0524-0505
8.87"		9/229	17.75/451	9.8	53.0/24.0	ZDCS0527-0303
(225 mm)	27/686	11/279		10.6	54.0/24.5	ZDCS0527-0305
		13/330		11.1	55.0/24.9	ZDCS0527-0505
	30/762	9/229	17.75/451	10.9	56.0/25.4	ZDCS0530-0303
		11/279		11.4	57.0/25.9	ZDCS0530-0305
		13/330		12.0	58.0/26.3	ZDCS0530-0505
		9/229		11.0	48.0/21.8	ZDCS 0724-0303
	24/610	11/279	17.75/451	11.7	50.0/22.7	ZDCS 0724-0305
		13/330		12.5	52.0/23.6	ZDCS 0724-0505
7U		9/229		12.0	51.0/23.1	ZDCS0727-0303
12.37"	27/686	11/279	17.75/451	12.7	52.0/23.6	ZDCS0727-0305
(314 mm)		13/330		13.4	53.0/24.0	ZDCS0727-0505
,		9/229		13.0	52.0/23.6	ZDCS0730-0303
	30/762	11/279	17.75/451	13.7	53.0/24.0	ZDCS0730-0305
		13/330		14.4	55.0/24.9	ZDCS0730-0505

SCOUT ZDCS is without a 19" Rack.

All weights are approximate.

Drawing Specifications:

Case Width G = 27.25 in (692 mm)

Cover Height (Exterior): 03 = 4.5 in (114.3 mm)

05 = 6.5 in (165.1 mm)

Cover Depth (Interior): 03 = 3.0 in (76.2 mm)

05 = 5.0 in (127 mm)







CASE FEATURES

- SCOUT Storage Case matches all SCOUT 19" Rackmount Cases. The unique case is a lighter design with proven performance durability.
- · Outer Case Shells are a lighter, rotationally molded virgin polyethylene. The case shells are formulated with high tensile strength to assure the absolute highest degree of protection.
- · Ruggedized aluminum vertical stiffeners are anchored to inner case gussets for heavy duty support for cases in the stacked configuration.

- · Exceptionally durable, it is resistant to virtually all industrial chemicals, solvents and acids.
- · Lid Hangers are standard on SCOUT cases and provide a convenient location for lid storage.
- 90 Degree Corner-Locks on all lids provide the ultimate standard of security when lids are closed and latched. By placing the locks in the corners, it offers maximum protection of your equipment during rough handling or drops on any corner, in any direction.

ZERO's Engineering and Design assistance is available to meet your requirements, custom sizes and colors.

CALL 1.800.500.ZERO (9376) FAX 1.801.415.1777 EMAIL orders@zerocases.com VISIT www.zerocases.com

©2011 ZERO MANUFACTURING INC. ZERO reserves the right to modify product specifications, features and information. Technical information is known to be correct at the time of publication





REQUESTING A QUOTE AND/OR PLACING AN ORDER?

- 1. Go to www.zerocases.com/contactSales.php to find your Sales Representative.
- 2. Call 1-800-959-5050 to speak with our Inside Sales & Quoting Department.
- 3. Email your RFQ to quotes@zerocases.com
- 4. Email your Purchase Order to orders@zerocases.com



ZERO KNOWS 19" RACKMOUNT CASES



ZERO KNOWS THAT RELIABILITY IS KEY WHEN TRANSPORTING ELECTRONICS, but that you need more than that—you need protection that meets your specifications and reliability to withstand extreme conditions. Rackmount cases are quality tested and stand up to the harshest temperatures from extremely hot, to freezing cold, from full immersion in water to humidity extremes—we have the reliability, quality and protection you need.

Key Features & Benefits:

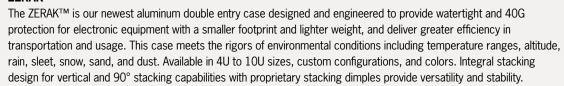
- Shock-mounted, hard-mounted and removable rack configurations
- Flexibility to build to custom needs
- Portable, stackable and rugged
- Optional EMI/RFI shielding available
- Select from plastic or aluminum exterior cases
- Strong aluminum and steel rack construction
- Variety of standard finishes and colors available



WARRIOR™

The ZERO Warrior™ Rackmount case is a rotomolded, double-entry case designed and engineered to provide complete protection for the most sensitive E.I.A 19" rackmountable equipment and instrumentation. Your equipment is assured of security and protection both inside and out.

ZERAKTM





VAL-AN 700

Val-An stands for "Value-Analyzed" for weight, performance and protection. The Val-An 700 shock-mounted aluminum rackmount cases offer reduced–sway space while maintaining ultimate protection of 19" electronic equipment. Engineered to satisfy requirements for rack–mounted enclosures, Val-An cases are designed to be stacked and accessible from the front or back.



VAL-AN 900 SERIES

This versatile line of rugged aluminum cases feature an internal chassis, which is either hard—mounted or shock-mounted within the center section of the case. Installation of rack—mounted equipment is quick and easy, with accessibility from the front and rear. In transit or storage, instrument panels are latched to the case. Front and rear covers with specially designed T-Handle latches, allows accessibility to instruments and contents while in stacked mode.

ZERO CAN MEET YOUR NEEDS with one of our standard products, or through a specialized custom design, so no matter your use, application or device we have solution that will keep your sensitive electronics equipment stable and protected.