
PRL-425N/425T DUAL CHANNEL UNIVERSAL DIFFERENTIAL RECEIVERS, NECL/TTL OUTPUTS

APPLICATIONS

- Differential LVDS, RS422, LVPECL, NECL, PECL or TTL to NECL, RS-422 or TTL Logic Level Translation
- Conversion of Differential Signals to Ground-Referenced Signals
- Essential Lab Tools for interfacing with High Speed Data Communications Equipment

FEATURES

- 1.5GHz maximum Clock Rate for the PRL-425N and 300MHz for the PRL-425T
- Floating 100 Ω Universal Differential Inputs Accept LVDS, RS422, LVPECL, NECL, PECL or TTL Inputs
- Complementary 50 Ω ECL Outputs for PRL-425N
- Complementary 50 Ω TTL Outputs for PRL-425T
- Ready-to-Use 1.3 x 2.9 x 3.9-in. Modules include a ±8.5V/1.4A AC/DC Adapter



PRL-425NTR, Universal Differential Receiver (Triax), NECL Outputs

DESCRIPTION

The PRL-425N and PRL-425T are dual channel, universal input differential receivers with SMA I/O connectors. The floating 100 Ω inputs are designed for interfacing with differential signals within the common mode range of -2.4V to +4V. Therefore, they are compatible with LVDS, RS422, LVPECL, LVTTL/CMOS, NECL, PECL or TTL differential input signals. The PRL-425N has complementary NECL outputs for driving 50 Ω loads terminated to -2V, floating 100 Ω loads or AC-coupled 50 Ω loads. The PRL-425T has complementary TTL outputs for driving 50 Ω or open circuit loads. They are also long line drivers, designed specifically for use with high speed data communications applications. Functional block diagrams of these devices are shown in Fig. 1 and Fig. 2.

Model numbers with suffix TR, such as PRL-425NTR or -425TTR, have Triax input connectors instead of SMA input connectors.

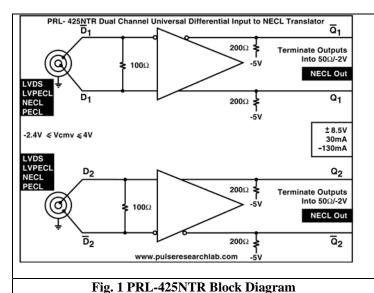
Each unit is supplied with a $\pm 8.5 \text{ V}/1.4 \text{ A C/DC}$ Adaptor and housed in a $1.3 \times 2.9 \times 3.9$ -in. extruded aluminum enclosure. Available accessories include voltage distribution modules and brackets for mounting multiple units.

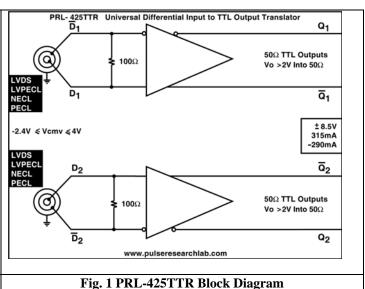


1234 Francisco Street, Torrance, CA 90502 Tel: 310-515-5330 Fax: 310-515-0068 Email: sales@pulseresearchlab.com www.pulseresearchlab.com

*SPECIFICATIONS ($0^{\circ} \text{ C} \leq \text{TA} \leq 35^{\circ} \text{C}$)

		PRL-425N			PRL-425T			
SYMBOL	PARAMETER	Min	Тур	Max	Min	Тур	Max	UNIT
R _{inD}	Differential Input Resistance	95	100	105	95	100	105	Ω
R _{inC}	Common Mode Input Resistance		5k			5K		Ω
I_{DC}	DC Input Current		30/-130	40/-150		175/-365	185/-385	mA
V _{DC}	DC Input Voltage	±7.5	±8.5	±12	±7.5	±8.5	±12	V
V _{AC}	AC/DC Adapter Input Voltage	103	115	127	103	115	127	V
V _{OHNL}	Output Hi Level, No Load		-0.85		4	4.6	5	V
V _{OHFL}	Output Hi Level, Full load	-1.05	-0.95	-0.75	2	2.3	2.5	V
V _{OLNL}	Output Lo Level, No Load		-1.65		-0.1	0	0.4	V
V _{OLFL}	Output Lo Level, Full Load	-1.95	-1.75	-1.6	-0.05	0	0.2	V
t _{PLH}	Propagation Delay to output ↑		1500			2200		ps
t _{PHL}	Propagation Delay to output ↓		1500			2200		ps
t _r /t _f	Rise/Fall Times ¹		500	850		1000	1300	ps
fmax I	Max Clock Frequency, SMA ²	1500	1800		250	300		MHz
fmax II	Max Clock Frequency, Triax ³	500	625		250	300		MHz
t _{SKEW1}	Skew between outputs		50	200		500	1200	ps
t _{SKEW2}	Skew from unit to unit		100	400		750	1500	ps
VCM	Input Common Mode Voltage	-2.4		+4	-2.4		+4	V
	Size		1.3x2.9x3.9			1.3x2.9x3.9		in.
	Weight		5			5		Oz





Notes: (1). The NECL 50 Ω output rise and fall times (20%-80%) are measured with both the Q and \overline{Q} outputs terminated into 50 Ω /-2 V. If one output is not terminated, both the rise and fall times will increase by approximately 15%, and output waveform degradation will occur. The TTL outputs rise and fall times (10%-90%) are measured with ground referenced 50 Ω terminations, and it is not necessary to terminate an unused output.

(2). f_{MAX} for PRL-425N is measured by dividing the outputs by four, using the PRL-255, $\div 2$ and $\div 4$ frequency divider module, and then measured using the PRL-550NQ4X, four channel ECL Terminators, connected to a sampling 'scope. f_{MAX} for PRL-425T is specified when V_{OH} drops below 2.0 V into 50 Ω

(3). Units with the Trompeter CBBJR79 Triax input connectors are tested using the PRL-433N, complementary NECL input to Differential NECL output translator, and the Trompeter PCGOW10PCG-36 shielded twisted pair cables.



1234 Francisco Street, Torrance, CA 90502 Tel: 310-515-5330 Fax: 310-515-0068 Email: sales@pulseresearchlab.com www.pulseresearchlab.com